

# **SUNON**

### SPECIFICATION FOR APPROVAL

| CUSTOMER                 | : |                    |
|--------------------------|---|--------------------|
| DESCRIPTION              | : | EC AXIAL Fan       |
| DIMENSIONS               | : | § 250 X 77.4 mm    |
| M O D E L                | : | CF2207LBL-0000-HB9 |
| SUNON SPEC. NO.          | : | E20000030G-00      |
| CUSTOMER<br>APPROVAL NO. | • |                    |
| APPROVED BY<br>CUSTOMER  | : |                    |

(AUTHORIZED)

|         |              |           |  |              |              | SPEC.NO              | E20000030G-00 |
|---------|--------------|-----------|--|--------------|--------------|----------------------|---------------|
|         | Alice-       |           | HECKED Cindy<br>Kiddy APPROVED Gavinlee ISSUE DATE 07.21.2<br>EDITION 0<br>REVISION DATE<br>E.SPEC EA160 |              | 07.21.2016   |                      |               |
| DRAWN   | chang        | CHECKED   | •  | APPROVED     |              | EDITION              | 0             |
|         | 07/21        |           | Kluuy  |              |              | <b>REVISION DATE</b> |               |
|         |              |           |  | E.SPEC       | EA1600040    |                      |               |
| 建準電     | 機工業股份        | }有限公司     | J  |              |              |                      |               |
|         |              |           | RIC MACHI  |              | STRY CO., I  | LTD.                 |               |
| NO. 30, | , LN. 296, X | XINYA RI  | D., QIANZHE  | N DIST.,     | TEL:886-7-8  | 135888               |               |
| KAOH    | SIUNG CI     | TY 80673, | , TAIWAN (R.   | <b>O.C</b> ) | FAX:886-7-8  | 8230505/823060       | 6/8231010     |
| URL:ht  | ttp://www.   | sunon.com | 1  |              | E-mail: suno | n@email.sunon.       | .com.tw       |

### EC AXIAL Fan MODEL : CF2207LBL-0000- HB9

THE AL

章

D.C.C.

SU201600003

發行

### **CHARACTERISTICS**

| 1. Motor Design          | :    | Single phase, 4-poles Brushless DC motor.                           |
|--------------------------|------|---|
| 2. Insulation Resistance | :    | 10 Megohms minimum at 500 VDC.                                      |
| 3. Dielectric Strength   | :    | 1800 VAC for one second.  |
| 4. Motor Protection      | :    | Thermal protected   |
| 5. Noise Level           | :    | Measured in a semi-anechoic chamber                                 |
|                          |      | with background noise level below 15                                |
|                          |      | dB(A). The fan is running in free air with the                      |
|                          |      | microphone at a distance of one meter                               |
|                          |      | from the fan intake.  |
| 6. Tolerance             | :    | ±15% on rated power and current.                                    |
| 7. Air Performance       | :    | Measured by a double chamber. The values                            |
|                          |      | are recorded when the fan speed has stabilized<br>at rated voltage. |
|                          |      | at rated voltage.   |
|                          |      |   |
| 建準電機工業股份有限公司             | SPEC | C.NO E20000030G-00 REVISION DATE                                    |

| 建準電機工業股份有限公司               | SPEC.NO           | E20000030G-00 | <b>REVISION DATE</b> |   |
|----------------------------|-------------------|---------------|----------------------|---|
| SUNONWEALTH ELECTRIC       | <b>ISSUE DATE</b> | 07.21.2016    | ΕΟΙΤΙΟΝ              | 0 |
| MACHINE INDUSTRY CO., LTD. | PAGE              | 2 OF 10       |                      |   |

### SPECIFICATIONS

### **MODEL : CF2207LBL-0000- HB9**

| 1-1. Rated Voltage                                 |   | w SPEED<br>0-240 VAC 50/60  | High SPEI<br>) Hz   | ED   |
|--|---|---|---|--|
| <b>1-2.</b> Operating Voltage Range                |   | 0-250 VAC   |   |  |
| 1-3. Starting Voltage                              | : 18  | ) VAC (25 deg. (  | C POWER ON/O  | OFF)   |
| 1-4. Rated Speed                                   |   | 0 RPM ± 10%   | 1400 RPM :  | -  |
| 1-5. Air Delivery                                  | : 18  | 6.0 CFM   | 278.8 CFM   |  |
| 1-6. Static Pressure                               | : 0.1   | 6 Inch-H <sub>2</sub> O   | 0.30 Inch-H   | [2 <b>O</b>  |
| 1-7. Rated Current                                 | : 0.0   | 38 AMP  | 0.07 AMP  |  |
| 1-8. Rated Power                                   | : 3.2   | 0 WATTS   | 6.60 WATT   | S  |
| 1-9. Noise Level                                   | : 29  | 9 dB(A)   | 41.2 dB(A)  |  |
| 1-10. Direction of Rotation                        | : Co<br>bla   | unter-clockwise<br>de   | viewed from fro   | ont of fan   |
| 1-11. Operating Temperature                        | : -4(   | ) to +50 deg. C   |   |  |
| 1-12. Storage Temperature                          | : -4(   | to +70 deg. C   |   |  |
| 1-13. Bearing System                               | : Pr  | ecision ball bear   | ing system  |  |
| 1-14. Weight                                       | : 11  | 00 g  |   |  |
| 1-15. Safety                                       | : UI  | /CUR/TUV/CE   | Approvals   |  |
| 1-16. Protection                                   | No<br>wh<br>pre<br>mo   | te: In a situation where the electricity is on, a swented by temporarily the tor. The fan will autom the fan will autom the tor.  | the fan is locked by an e<br>an increase in coil temp<br>turning off the electrical   | erature will be<br>l power to the  |
|  | □I  | Polarity Protection   | )n  |  |
| 1-17. IP Class : IP55                              | : Active<br>ter<br>Te<br>for<br>dir<br>exc<br>per<br>PS<br>dif<br>em<br>(IF | cording to IEC 529 (or I<br>apperature is 23~24°C an-<br>st. The fan needs to be to<br>Dust Test and be spraye<br>ections for Spray Water<br>ecuting by regular standa<br>formance is normal or n<br>. There are different app<br>ferent customers, so plea<br>vironment to measure the<br>55 protection verification<br>wer connector and pin he | EC 34-5) IP standard, t<br>d humidity is 67% RH f<br>est and Spray Put in dus<br>ed low pressure jets of v<br>Test. After these 2 tests<br>ard, the fan will be meas<br>tot.<br>licative environments a<br>ase put the product in th<br>e performances.<br>on is focused on motor a | for Dust Water<br>st box for 8 hours<br>water from all<br>s, which<br>sured the<br>nd systems by<br>ne most suitable |
| 建準電機工業股份有限公司                                       | SPEC.NO   |   | <b>REVISION DATE</b>  |  |
| SUNONWEALTH ELECTRIC<br>MACHINE INDUSTRY CO., LTD. | ISSUE DATE  |   | ΕΟΙΤΙΟΝ   | 0  |
| MACHINE INDUSIKI CO., LID.                         | PAGE  | 3 OF 10   |   |  |

D.C.C J201600803

章

發行

SI

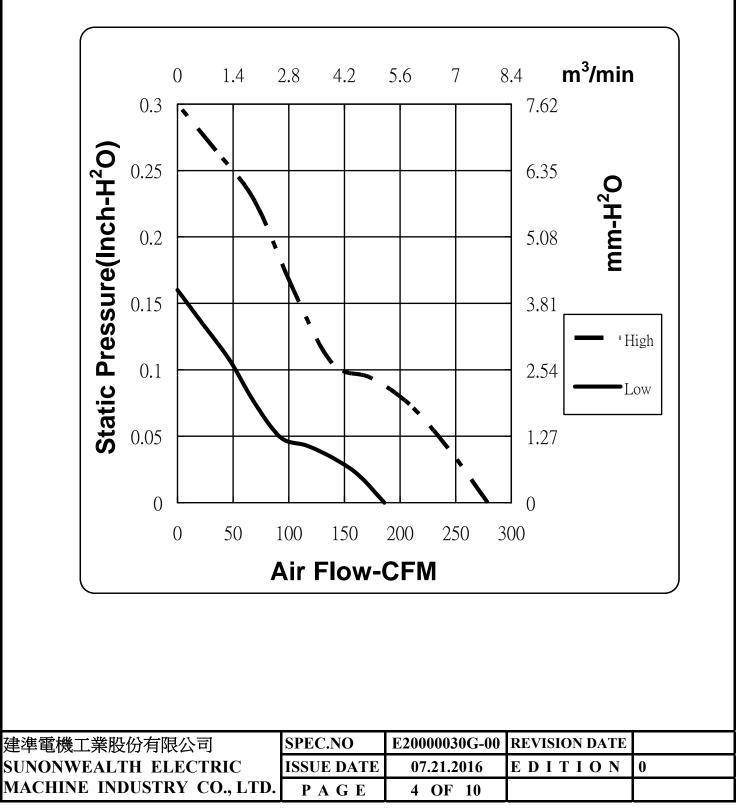


D.C.C. ' 2016008103

行

發

**PERFORMANCE CURVES** 

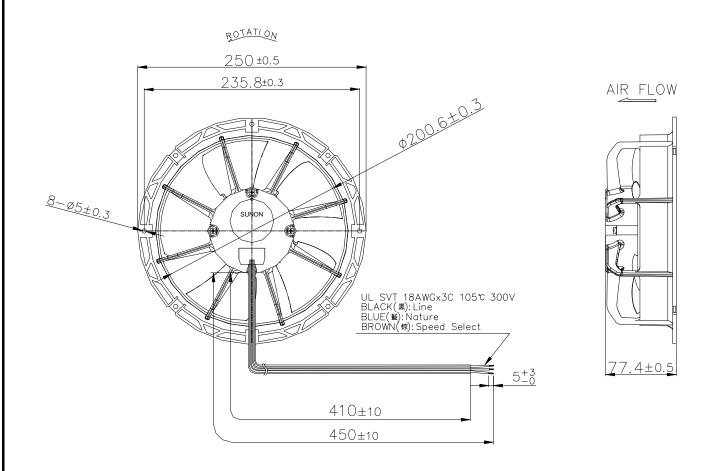


## MATERIAL

2. Material

| 2-1. Frame     | : | Thermoplastic PBT of UL 94V-0 |
|----------------|---|-------------------------------|
| 2-2. Impeller  | : | Thermoplastic PBT of UL 94V-0 |
| 2-3. Lead Wire | : | UL SVT 18 AWGx3C,             |
|                |   | BLACK, BLUE, BROWN            |

# DIMENSIONS



- 1. Air Flow Direction: Toward label side.
- 2. When the Black or Blue wire connect to Brown line, the Fan speed will switch to low speed mode.

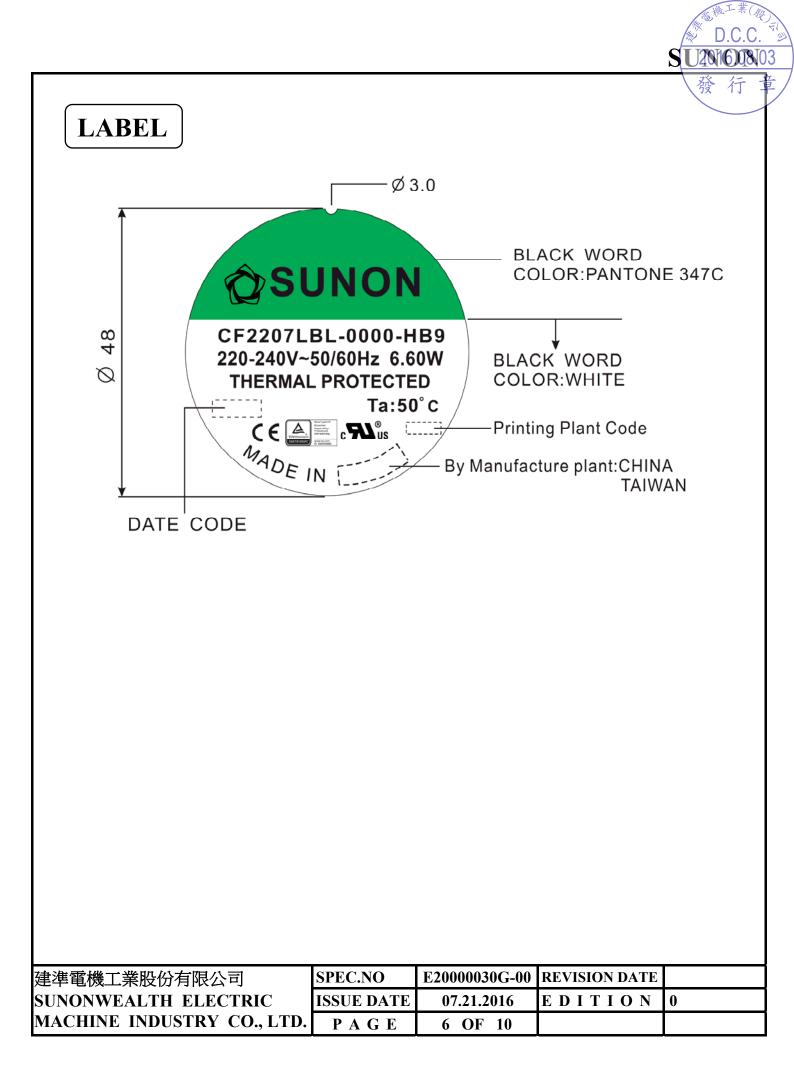
UNIT : mm

<u>)</u> J**2N1601**8103

SI

發行

| 建準電機工業股份有限公司               | SPEC.NO           | E20000030G-00 | <b>REVISION DATE</b> |   |
|----------------------------|-------------------|---------------|----------------------|---|
| SUNONWEALTH ELECTRIC       | <b>ISSUE DATE</b> | 07.21.2016    | ΕΟΙΤΙΟΝ              | 0 |
| MACHINE INDUSTRY CO., LTD. | PAGE              | 5 OF 10       |                      |   |



# ● **SU2NICODN**03 發行章

# Notes

#### I .SAFETY

- 1. DO NOT use or operate this fan in excess of the limitations set forth in this specification. SUNON is not responsible for the non-performance of this fan and/or any damages resulting from its use, if it is not used or operated in accordance with the specifications.
- 2. SUNON recommends adding a protection circuit to the product or application in which this fan is installed, such as a thermo-fuse, or current-fuse or thermoprotector. The failure to use such a device may result in smoke, fire, electric shock by insulation degradation in cases of motor lead short circuit, overload, or over voltage, and/or other failure.
- 3. SUNON recommends installing a protection device to the product or application in which this fan is installed if there is a possibility of reverse-connection between VDC (+) and GND (-). The failure to install such a device may result in smoke, fire, and/or destruction, although these conditions may not manifest immediately.
- 4. This fan must be installed and used in compliance with all applicable safety standards and regulations.
- 5. Use proper care when handling and/or installing this fan. Improper handling or installation of this fan may cause damage that could result in unsafe conditions.
- 6. Use proper care during installation and/or wiring. Failure to use proper care may cause damage to certain components of the fan including, but not limited to, the coil and lead wires, which could result in smoke and/or fire.
- 7. DO NOT use power or ground PWM to control the fan speed. If the fan speed needs to be adjusted, please contact SUNON to customize the product design for your application.
- 8. For critical or extreme environments, including non stop operation, please contact SUNON and we will gladly provide assistance with your product selection to ensure an appropriate cooling product for your application.

| 建準電機工業股份有限公司              | SPEC.NO           | E20000030G-00 | <b>REVISION DATE</b> |   |
|---------------------------|-------------------|---------------|----------------------|---|
| SUNONWEALTH ELECTRIC      | <b>ISSUE DATE</b> | 07.21.2016    | ΕΟΙΤΙΟΝ              | 0 |
| MACHINE INDUSTRY CO., LTD | PAGE              | 7 OF 10       |                      |   |

Notes



- 1. SUNON offers engineering assistance on fan installation and cooling system design.
- 2. All changes, modifications and/or revisions to the specifications, if any, are incorporated in the attached specifications.
- 3. No changes, modifications and/or revisions to these specifications are effective absent agreement, by both SUNON and the customer, in writing.
- 4. This fan will be shipped in accordance with the attached specification unless SUNON and the customer have agreed otherwise, in writing, as specified in Paragraph 3, above.

#### **III. OTHER**

- 1. When building your device, please examine thoroughly any variation of EMC, temperature rise, life data, quality, etc. of this product by shock/drop/vibration testing, etc. If there are any problems or accidents in connection with this product, it should be mutually discussed and examined.
- 2. Use proper care when handling this fan. Components such as fan holders or bearings may be damaged, if touched with fingers or other objects. Additionally, static electricity (ESD) may damage the internal circuits of the fan.
- 3. DO NOT operate this fan in proximity to hazardous materials such as organic silicon, cyanogens, formalin, phenol, or corrosive gas environments including, but not limited to, H<sub>2</sub>S, SO<sub>2</sub>, NO<sub>2</sub>, or Cl<sub>2</sub>.
- 4. SUNON recommends that you protect this fan from exposure to outside elements such as dust, condensation, humidity or insects. Exposure of this fan to outside elements such as dust, condensation, humidity or insects may affect its performance and may cause safety hazards. SUNON does not warrant against damage to the product caused by outside elements.

| 建準電機工業股份有限公司              | SPEC.NO           | E20000030G-00 | <b>REVISION DATE</b> |   |
|---------------------------|-------------------|---------------|----------------------|---|
| SUNONWEALTH ELECTRIC      | <b>ISSUE DATE</b> | 07.21.2016    | ΕΟΙΤΙΟΝ              | 0 |
| MACHINE INDUSTRY CO., LTD | PAGE              | 8 OF 10       |                      |   |

# Notes

- 5. This fan must be installed properly and securely. Improper mounting may cause harsh resonance, vibration, and noise.
- 6. Fan guards may prevent injury during handling or installation of the fan and are available for sale with this fan.
- 7. Unless otherwise noted, all testing of this fan is conducted at 25°C ambient temperature and sixty-five percent (65%) relative humidity.
- 8. DO NOT store this fan in an environment with high humidity. This fan must be stored in accordance with the attached specifications regarding storage temperature. If this fan is stored for more than 6 months, SUNON recommends functional testing before using.
- 9. SUNON reserves the right to use components from multiple sources at its discretion. The use of components from other sources will not affect the specifications as described herein.
- 10. The "Life Expectancy" of this fan has not been evaluated for use in combination with any end application. Therefore, the Life Expectancy Test Reports (L10 and MTTF Report) that relate to this fan are only for reference.

#### VI. WARRANTY

This fan is warranted against all defects which are proved to be fault in our workmanship and material for one year from the date of our delivery. The sole responsibility under the warranty shall be limited to the repair of the fan or the replacement thereof, at SUNON's sole discretion. SUNON will not be responsible for the failures of its fans due to improper handing, misuse or the failure to follow specifications or instructions for use. In the event of warranty claim, the customer shall immediately notify SUNON for verification. SUNON will not be responsible for any consequential damage to the customer's equipment as a result of any fans proven to be defective.

| 建準電機工業股份有限公司              | SPEC.NO           | E20000030G-00 | <b>REVISION DATE</b> |   |
|---------------------------|-------------------|---------------|----------------------|---|
| SUNONWEALTH ELECTRIC      | <b>ISSUE DATE</b> | 07.21.2016    | ΕΟΙΤΙΟΝ              | 0 |
| MACHINE INDUSTRY CO., LTD | PAGE              | 9 OF 10       |                      |   |

### **Declaration of RoHS**

#### Control declaration of environment- related substances/ materials

1. In accordance with the Restriction of Hazardous Substances (RoHS) Directive 2011/65/EU, SUNON product with models have complied with law and discipline not to employ the forbidden substances, and restrict the allowable concentration of some limited substances deliberately in our components.

| No                          |                                      | Substance           |   |                   | C    | riteria |
|-----------------------------|--------------------------------------|---------------------|---|-------------------|------|---------|
| 1                           | CFCs & HCFCs (ozone depleti          | ng substances)      |   |                   | Forb | oidden  |
| 2                           | Chlorinated Organic Solvent          |                     |   |                   | Forb | oidden  |
|                             |                                      | Plastic (Fram       | e, Impeller, wire h                       | arness, etc.)     | <100 | ppm     |
|                             |                                      | Solder              |   |                   | <100 | 0ppm    |
| 3                           | Lead and its compounds               | Steel alloy         |   |                   | <350 | 0ppm    |
|                             |                                      | Aluminium al        | Aluminium alloy                           |                   |      | 0ppm    |
|                             |                                      | <b>Copper alloy</b> |   |                   | <4w  | t%      |
|                             |                                      | Solder              |   |                   | <20p | pm      |
| 4 Cadmium and its compounds |                                      | -                   | ed of metals conta<br>ic for die casting) | ining zinc        | <100 | ppm     |
|                             |                                      | Plastic             |   |                   | <5pp | om      |
| 5                           | PBBs and PBDEs                       |                     |   |                   | Forb | oidden  |
| 6                           | PCB and PCT                          |                     |   |                   | Forb | oidden  |
| 7                           | CP, Short-chain Chlorinated pa       | araffins C10-13     | , Cl≥48 wt%                               |                   | Forb | oidden  |
| 8                           | Mirex                                |                     |   |                   | Forb | oidden  |
| 9                           | PCN                                  |                     |   |                   | Forb | oidden  |
| 10                          | Hexavalent Chromium compou           | inds                |   |                   | <100 | ppm     |
| 11                          | Mercury and its compounds            |                     |   |                   | Forb | oidden  |
| 12                          | Asbestos                             |                     |   |                   | Forb | oidden  |
| 13                          | Organic Tin compounds                |                     |   |                   | Forb | oidden  |
| 14                          | Azo compounds                        |                     |   |                   | Forb | oidden  |
| 15                          | TBBP-A in external case plasti       | c parts of produ    | icts (PCB is exem                         | pted)             | <100 | 0ppm    |
| 16                          | Nickel in external case parts, which | ch are likely to re | esult in prolonged sl                     | kin exposure      | <100 | 0ppm    |
| 17                          | Hexabromocyclododecane (HB           | SCDD)               |   |                   | <100 | 0ppm    |
| 18                          | Di-butyl Phthalate (DBP)             |                     |   |                   |      | 0ppm    |
| 19                          | Benzyl butyl Phthalate (BBP)         |                     |   |                   | <100 | 0ppm    |
| 20                          | Di-ethylhexyl Phthalate (DEHI        | <b>P</b> )          |   |                   |      | 0ppm    |
| 21                          | Di-isobutyl Phthalate (DIBP)         |                     |   |                   | <100 | 0ppm    |
| 些電材                         | 幾工業股份有限公司                            | SPEC.NO             | E20000030G-00                             | <b>REVISION D</b> | DATE |         |
| NON                         | WEALTH ELECTRIC                      | <b>ISSUE DATE</b>   | 07.21.2016                                | ΕΟΙΤΙΟ            | ΟN   | 0       |